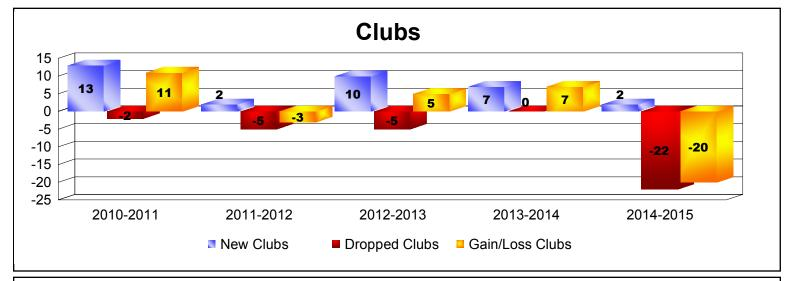
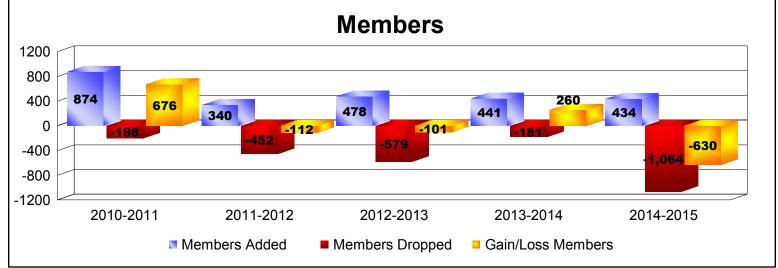
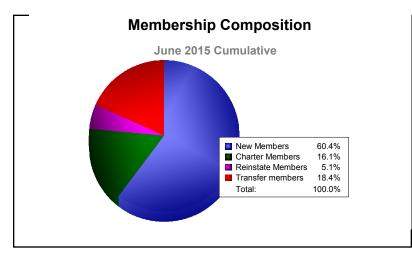
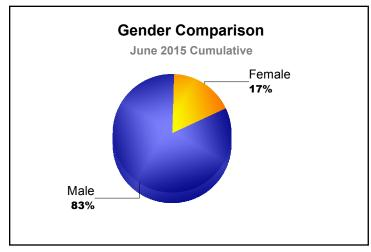
District 323 J As of June 2015 Cumulative

Year	New Clubs	Dropped Clubs	Gain/ Loss Clubs	New Members	Charter Members	Reinstate Members	Transfer Members	Total Member Added	Total Members Dropped	Gain/ Loss Members
2010-2011	13	-2	11	591	261	21	1	874	-198	676
2011-2012	2	-5	-3	282	49	8	1	340	-452	-112
2012-2013	10	-5	5	190	204	79	5	478	-579	-101
2013-2014	7	0	7	191	242	4	4	441	-181	260
2014-2015	2	-22	-20	262	70	22	80	434	-1064	-630
Average	7	-7	0	303	165	27	18	513	-495	19









MBR0065 Page 1 of 1 7/23/2015 9:09:50AM